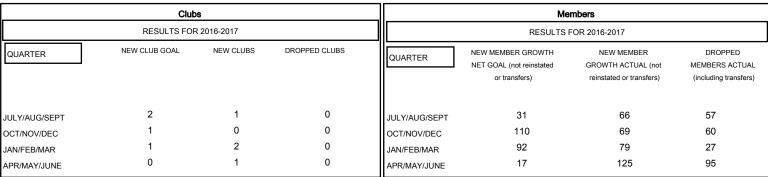


MONTHLY MEMBERSHIP PROGRESS REPORT

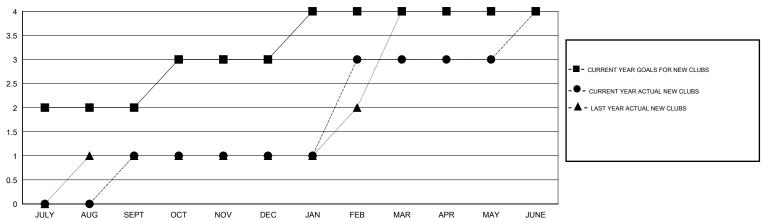
District 20 K1

Results as of: 6/30/2017

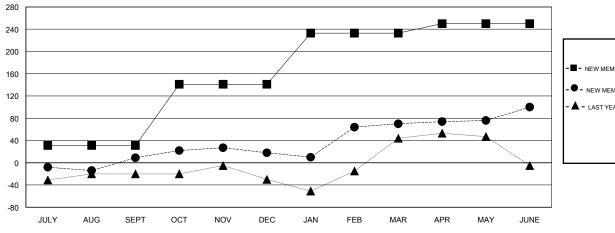




GOALS AND ACTUAL NEW CLUBS CUMULATIVE



GOALS AND ACTUAL MEMBERS CUMULATIVE



MEMBERSHIP DATA

l	- ■ - NEW MEMBER GROWTH NET GOAL
l	- ● - NEW MEMBER GROWTH ACTUAL
l	- ▲ - LAST YEAR MEMBERSHIP ACTUAL
l	
l	
L	

DROPPED CLUBS: 0	
DROPPED MEMBERS	
DECEASED	18
CLUB CANCELLED	0
OTHER	221
TOTAL	239

55 CLUBS OF 79 ADDED 1 OR MORE	GENDER DISTRIBUTION		
NEW MEMBERS	MALE	804 (38.12%)	
	FEMALE	1,305 (61.88%)	
CLICK HERE FOR CUMULATIVE	TOTAL FAMILY UNI	TOTAL FAMILY UNIT MEMBERS	

211